PDF: https://thunderchild.net/SL/doc/SS Thunderchild Description.pdf.

Revised: 02/05/24

# SPACE STATION THUNDERCHILD MILDA REGION, ALTITUDE 3,850 METERS



General Administrator: AJ Leibengeist

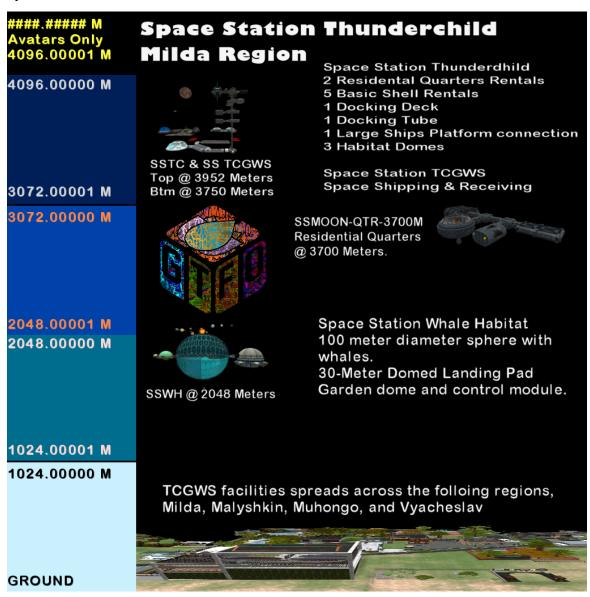
Station Manager: Iris Herouin

Superintendent: bearofboogie

The station spans the Milda and Malyshkin Regions. The main body of the station is in the north part of Milda with the large ship platform in Malyshkin connected by a corridor. The altitude spans from 3,750 meters to 3,950 meters.

The Main station is a single six level stack superstructure. The stack levels start with Level-01 at the top and Level-06 at the bottom. The SSTC is one of the larger stations in SL that can accommodate larger ships. Long-term docking arrangements can be made.

The S.S. Moonshadow is a separate station located at the same altitude in the Milda Region. It can be reached by tramcar.



#### **LEVELS**

The station is located at an altitude of 3,810 meters. It is a single stack superstructure. The stack consists of six levels with one being at the top and six at the bottom. Moonshadow Station for shipping and receiving is reached via a Space Tram or Teleport. The stacks are as follows.

#### Level One: Q01

- The Solar Pod is the Solar Mezzanine (F01A) and contains the teleport pads and portal devices for ground to station and ship to station teleports. A shelf has the rezzers for deploying various ship docking connection modules and group ships.
- 2. The Holo Deck Module (F01C) has several scenes installed for public use.
- 3. The Rezzed Modules Port (F01D) is where the rezzers attach their modules.
- 4. The Basic Shell module (Q01A) is a residential SOHO rental.
- 5. Escape Pod (EMERGENCY EGRESS). Target is for Route 8 or the parking lot. Sometimes if fun when you bounce off in a direction.
- 6. Novum Destiny Stargate (F01B).

## Level Two: Q02

- Basic Shell Module (Q02A). Residential SOHO Rental.
- 2. Station Manager's Office (Q02C).
- 3. Core Reactor Module (F02R).

#### Level Three: Q03

- 1. Quarters Assembly (Q02B) (room, halls & hanger).
- Basic Shell module (Q03B) Residential SOHO Rental.


#### Level Four: Q04

- Quarters Assembly (Q04A) (room, halls & hanger).
- Basic Shell Module (Q04B) Residential SOHO Rental.

### Level Five: Q05

 Habitat Dome, 32-meters (Q05A) SOHO Rental





- 2. Basic Shell Module (Q05B) Residential SOHO Rental.
- 3. Habitat Dome, 32-meters (Q05C) SOHO Rental
- 4. Space Tram SSTC & SS Moonshadow (F05Tb).

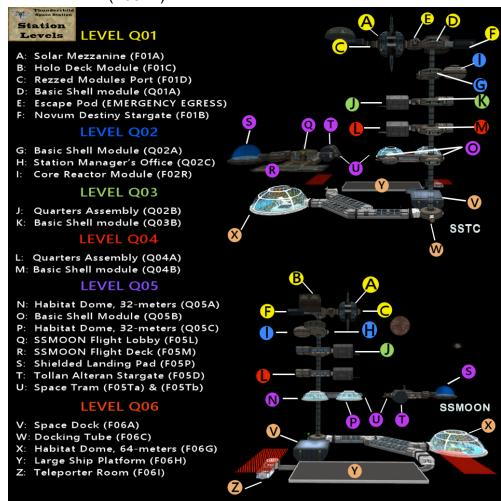
#### **Moonshadow Station**

#### Level Five SSMOON: Q05

- Space Tram between SS Moonshadow & SSTC (F05Ta).
- 2. Flight Lobby (F05L)
- 3. Flight Deck (F05M).
- 4. Shielded Landing Pad (F05P).
- 5. Tollan Alteran Stargate (F05D)

#### Level Six:Q06

- 1. Space Dock (F06A).
- 2. Docking Tube (F06C).
- 3. Habitat Dome, 64meters (F06G).
- 4. Large Ship Docking Platform (F06H).



## TENANT AND ON-SITE BEHAVIOR

This is a moderate area. Public nudity is generally acceptable but keep adult activities inside your Personal Space. No grieving, bashing or hateful activities allowed. People will get one warning before being banned. Everyone is considered a responsible adult and treated as such regardless of their avatar's form. Flying and voice is allowed for everyone although game spots may have restrictions via Security Orb. Please manage your voice controls and language accordingly.

## ALL THINGS NOT ADDRESSED

If in doubt or you have a question, talk or chat with the any of our staff.

#### **DOCUMENTS LINKS**

- Primary Documents Links: https://thunderchild.net/SL/doc/TCGWS-DocPrimeLinks.pdf.
- Station Details

